2024 Budget Presentation

- The Township of Bonnechere Valley municipal budget has a tax levy increase of 7.07%. The total municipal revenue and expenditures for 2024 is \$8,518,693, of which \$4,071,000 comes from taxation, the remaining revenue comes from grants and municipal fees. For every additional \$40,000 in expenditures the levy increases by 1%.
- The township will also collect taxation of \$2,245,628 for the County of Renfrew and \$922,980 for the Ontario school system for a total of \$7,239,608.
- There are many factors and pressures that affected the 2024 budget.

The Bank of Canada inflationary rate was reporting a 2.9% increase as of January 2024. With affordability in mind, Bonnechere Valley Mayor and Council worked very hard to keep costs down for their residents due to these unprecedented economic times. Other influencing factors include but are not limited to:

- 1. Decreasing Grant amounts from the Province
- 2. Increasing Insurance Costs up 10.847%
- 3. Increase in inflation at record highs high cost of fuel, vehicles, machinery and equipment and road construction are constantly rising.

Overall assessment growth is the sum of all the assessment changes that happen to the tax base during the year, based on changes to the property that affect its value such as new construction, renovations, demolitions and appeals. The overall growth for Bonnechere Valley for 2024 is 1.51%



Assessment Change Summary
Township of Bonnechere Valley

The following chart provides a snapshot comparing the assessed value at the beginning of one taxation year (2023), to the assessed value at the beginning of the next taxation year (2024).

		Based on 2016 Current Value Assessment (CVA)			
Property Tax Class	RTC	Destination CVA	Destination CVA	Percent Change	Percent of Total CVA
(RTC) Description		at time of roll return	at time of roll return	2023 - 2024	Distribution of CVA between
		for 2023 Tax Year	for 2024 Tax Year	Tax Year	classes for 2024 Tax Year
Residential	R	492,247,906	496,348,955	0.83%	85.03%
Multi-Residential	M	3,586,600	3,586,600	0.00%	0.61%
Commercial	С	12,996,977	13,972,028	7.50%	2.39%
Industrial	1	2,072,872	2,119,872	2.27%	0.36%
Farm	F	35,212,645	36,132,823	2.61%	6.19%
Managed Forests	Т	6,470,000	6,844,100	5.78%	1.17%
PIL - Residential	R	1,998,200	1,998,200	0.00%	0.34%
PIL - Commercial	С	2,340,300	2,340,300	0.00%	0.40%
PIL - Landfill	H	5,500	5,500	0.00%	0.00%
Exempt	E	18,093,300	20,363,122	12.55%	3.49%
TOTAL		575,024,300	583,711,500	1.51%	100.00%

- The weighted growth assessment increase for Bonnechere Valley for 2024 is 1.16%. The taxes generated from new assessment are a key source of new revenue for municipalities and reduces the levy increase.
- The overall residential tax rate will increase by 4.95%.
- Residents will see an approximate overall residential tax increase of \$62.00 per \$100,000 in assessment.
- This budget will see the investment of \$1,884,415 dollars in capital investments.

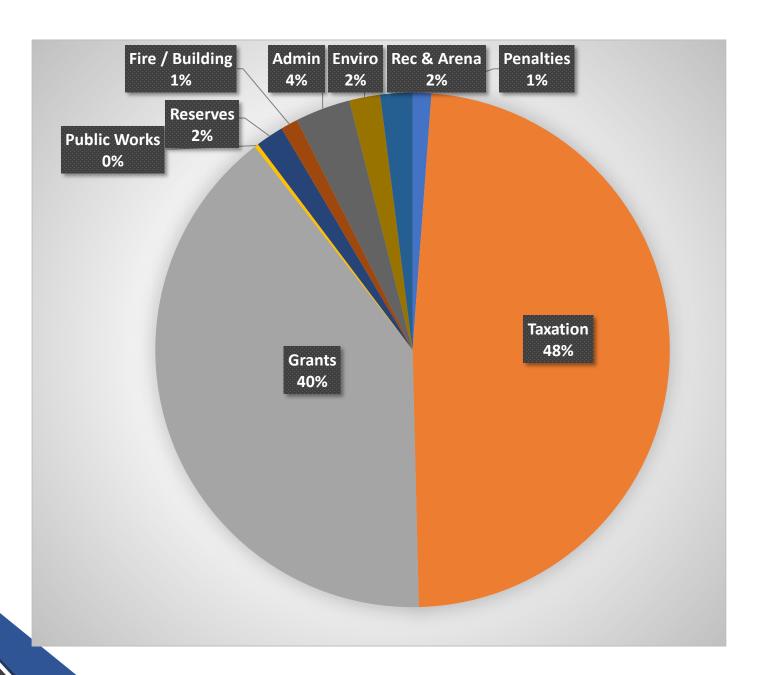
Summary of Revenues

Taxation Revenue	\$ 4,091,000
Payments in Lieu	\$ 35,000
Penalties & Interest	\$ 100,000
OMPF	\$ 1,475,000
OCIF	\$ 1,172,129
Recycling Grant RPRA	\$ 91,014
Canada Grants	\$ 410,000
Other Grants	\$ 121,350
Reserves	\$ 150,000

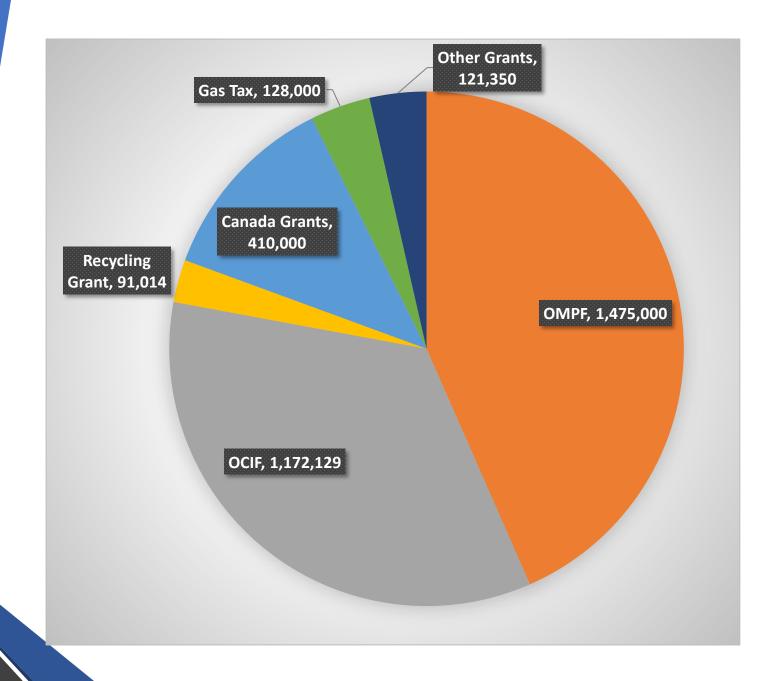
Summary of Revenues

Total Revenue	\$8,518,693
Recreation Revenue	\$ 50,000
Arena Revenue	\$ 121,500
Environmental Revenue	\$ 165,000
Canada Community Building F	und \$ 128,000
Public Works Revenue	\$ 20,000
CEMC Revenue	\$ 1,200
Administration Revenue	\$ 295,000
Fire/Building/By-Law	\$ 92,500

Revenues by Source



Breakdown of Grant Revenues



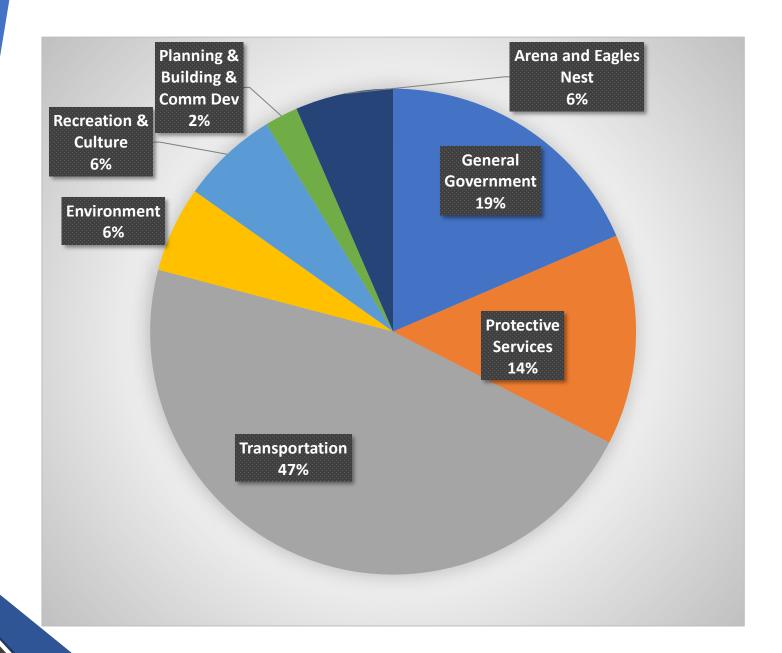
Summary of Expenses

General Government	\$ 1,579,315
Protective Services	\$1,193,085
Transportation	\$3,965,690
Environment	\$ 486,220

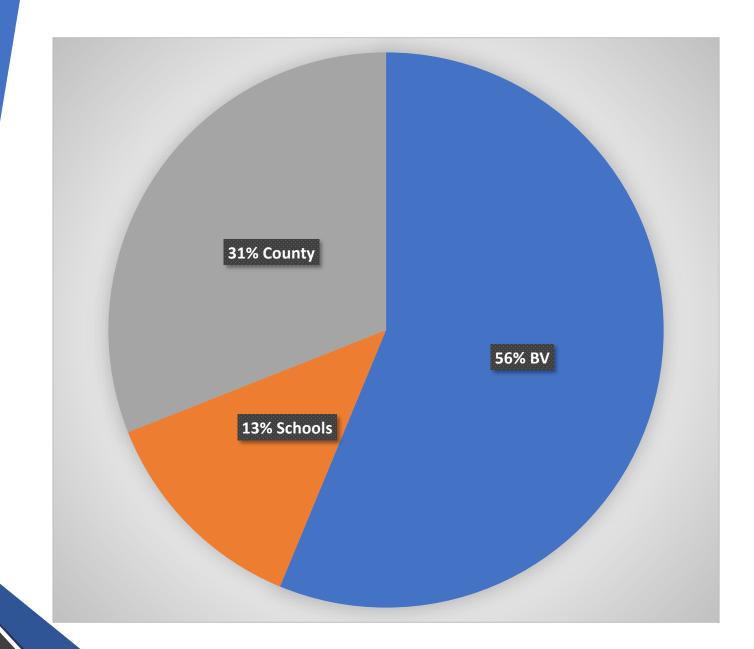
Summary of Expenses

Total Expenses	\$8,518,693
Arena and Eagles Nest	\$ 554,900
Planning & Building & Community Development	\$ 188,550
Recreation & Culture	\$ 550,933

Expenditures



Where do my taxes go?



2024 Capital Projects

2024 TOTAL CAPITAL PROJECTS	\$ 1,884,415	
Emergency Management	\$ 15,200	
Admin – Capital	\$ 484,215	
Arena Compressor	\$ 85,000	
Zadow Road Reconstruction 2.3km	\$1,300,000	

Municipal Levy Change

7.07% Levy Increase

4.95% Residential Tax Rate Increase.

Questions?